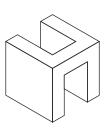
# First Half 2019 Market Report Manhattan Townhouses





# **East Side**

Generally 59th to 96th Street, Fifth Avenue to the East River



Halstead.com WEB# 19546313



Price

PSF

\$1,572

\$2,402

\$1,800

\$1,582

\$1,242

\$1,982

\$1,135

\$1,484

\$1,537

\$1,937

\$2,560

\$2,104

\$2,449

\$1,573

\$2,159

\$3,505

\$2,317

\$1,901

\$2,847

SqFt\*\*

4,050

4,663

5,140

3,650

4,066

5,045

5,640

3,100

4,165

3,898

3,457

4,750

7,349

6,200

8,200

22,000

8,200

4,314

5,795

Price

\$6,367,000

\$11,200,000

\$9,250,000

\$5,775,000

\$5,050,000

\$9,999,999

\$6,400,000

\$4,600,000

\$6,400,000

\$7,550,000

\$8,850,000

\$9,995,000

\$18,000,000

\$9,750,000

\$17,700,000

\$77,100,000

\$19,000,000

\$8,200,000

\$16,500,000

Building

Dimensions

15 x 55

19 x 58

20 x 54

20 x 47

18 x 55

18 x 50

20 x 62

20 x 36

17 x 64

17 x 51

18 x 65

19 x 50

25 x 50

20 x 62

20 x 62

48 x 100

25 x 94

16 x 55

25 x 100

Lot

Dimensions

15 x 101

19 x 101

20 x 101

20 x 100

18 x 101

18 x 100

20 x 100

20 x 82

17 x 100

17 x 77

18 x 102

19 x 100

25 x 100

20 x 100

20 x 100

48 x 100

25 x 100

16 x 100

25 x 102

38 x 68

40 x 102

18 x 102

16 x 77

18 x 102

23 x 102

18 x 102

18 x 102

20 x 102

20 x 104

25 x 102

20 x 102

25 x 102

20 x 70

19 x 44

Floors\*\* Units\*

2

3

2

1

1

1

1

1

1

1

1

1

1

1

1

1

1

1 3

1

2

2

2

2

1 3

1

2

2

1

1

1

3

1

3

5

5

4

3

5

5

4

5

5

5

5

3

4

5

5

5

5

3

6

5

4

5

4

5

5

4

5

4

6

7

5

4

4

This report only includes closed sales where deeds have been recorded at the Office of the City Register.

Address\*

121 East 91st Street

10 East 92nd Street

15 East 92nd Street

168 East 93rd Street

143 East 95th Street

215 East 61st Street

237 East 61st Street

253 East 61st Street

246 East 62nd Street

358 East 69th Street

216 East 72nd Street

160 East 61st Street

101 East 63rd Street

140 East 65th Street

46 East 66th Street

14 East 67th Street

49 East 68th Street

160 East 71st Street

167 East 73rd Street

Carnegie Hill

Lenox Hill

Upper East Side

**Date Sold** 

4/8/2019

6/25/2019

6/25/2019

5/29/2019

5/30/2019

6/25/2019

4/30/2019

2/1/2019

3/8/2019

2/22/2019

1/31/2019

6/27/2019

1/15/2019

6/19/2019

5/8/2019

6/4/2019

2/19/2019

4/16/2019

6/26/2019

\* Includes only 1-3 family dwellings, or buildings purchased for conversion to a 1-3 family dwelling.

\*\* Estimated. All measurements including the number of floors and units are taken from tax roll data or broker reported.

Square footage data may not include extensions, and floors may not include basements. No adjustments are made for the condition of the buildings.

While we believe this information to be true, no guaranty is made of its accuracy.

#### West Side Price Building SqFt\*\* Floors\*\* Units\* Address\* **Date Sold** Price PSF **Dimensions Dimensions** Upper West Side 248 Central Park West 6/18/2019 \$16,250,000 9,115 \$1,783 20 x 80 20 x 100 5 1 Generally 59th to 110th Street, 15 West 76th Street 6/27/2019 \$16,500,000 10,050 \$1,642 5 1 25 x 79 25 x 102 Hudson River to West of Fifth Avenue 313 West 80th Street 6/4/2019 \$6,500,000 4,396 \$1,479 16 x 50 16 x 102 4 1 310 West 81st Street 1/31/2019 \$8,100,000 4,632 \$1,749 20 x 68 20 x 102 4 1 45 West 84th Street 2/20/2019 \$8,750,000 18 x 66 6,925 \$1,264 18 x 102 6 1 37 West 88th Street 5/15/2019 \$8,875,000 6,689 \$1,327 20 x 72 21 x 101 1 4 272 West 91st Street 1 6/18/2019 \$5,750,000 5,070 \$1,134 43 x 25 43 x 25 5

4/12/2019

\$4,900,000

3,600

\$1,361

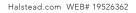
17 x 50

17 x 101

4

2

131 West 94th Street





This report only includes closed sales where deeds have been recorded at the Office of the City Register.

\* Includes only 1-3 family dwellings, or buildings purchased for conversion to a 1-3 family dwelling.

\*\* Estimated. All measurements including the number of floors and units are taken from tax roll data or broker reported. Square footage data may not include extensions, and floors may not include basements. No adjustments are made for the condition of the buildings. While we believe this information to be true, no quararny is made of its accuracy.

#### **Midtown** Building Lot Price Floors<sup>\*\*</sup> Units<sup>\*</sup> SqFt\*\* Address\* **Date Sold** Price PSF Dimensions Dimensions Murray Hill 150 East 38th Street 3/18/2019 \$3,468,750 3,680 \$943 20 x 43 20 x 99 3 1 **Generally 34th Street** Sutton 16 Sutton Square 6/27/2019 \$13,000,000 4,000 20 x 48 48 x 70 4 2 \$3,250 to 59th Street Turtle Bay 216 East 50th Street 5/28/2019 \$3,400,000 3,000 \$1,133 16 x 50 16 x 82 3 2

2/7/2019

6/19/2019

\$4,800,000

\$5,600,000

4,140

3,707

\$1,159

\$1,511

19 x 46

19 x 52

19 x 100

19 x 100

4

4

1


3

306 East 51st Street

323 East 51st Street



Halstead.com WEB# 18942541



This report only includes closed sales where deeds have been recorded at the Office of the City Register.
\* Includes only 1-3 family dwellings, or buildings purchased for conversion to a 1-3 family dwelling.
\*\* Estimated. All measurements including the number of floors and units are taken from tax roll data or broker reported.
Square footage data may not include extensions, and floors may not include basements. No adjustments are made for the condition of the buildings.
While we believe this information to be true, no guaranty is made of its accuracy.

## **Downtown**

34th-14th Street



Halstead.com WEB# 19461493

	Address*	Date Sold	Price	SqFt**	Price PSF	Building Dimensions	Lot Dimensions	Floors**	Units**
Chelsea	218 West 15th Street	5/22/2019	\$2,421,900	3,935	\$615	25 x 45	25 x 87	3	1
	253 West 18th Street	4/11/2019	\$12,709,140	8,300	\$1,531	26 x 50	26 x 60	5	1
	353 West 22nd Street	1/3/2019	\$4,800,000	3,300	\$1,455	13 x 55	13 x 98	5	2
Gramercy	219 East 17th Street	6/27/2019	\$5,497,500	3,000	\$1,833	15 x 50	15 x 92	5	2
	304 East 18th Street	4/18/2019	\$4,000,000	3,221	\$1,242	22 x 50	22 x 78	3	3
Kips Bay	237 East 32nd Street	6/26/2019	\$4,687,500	4,320	\$1,085	17 x 48	18 x 99	4	2
	155 Lexington Avenue	1/23/2019	\$4,400,000	4,125	\$1,067	15 x 55	15 x 100	5	1
NoMad	127 East 26th Street	6/20/2019	\$3,700,000	3,080	\$1,201	14 x 55	14 x 99	3	2

This report only includes closed sales where deeds have been recorded at the Office of the City Register. \* Includes only 1-3 family dwellings, or buildings purchased for conversion to a 1-3 family dwelling. \*\* Estimated. All measurements including the number of floors and units are taken from tax roll data or broker reported. Square footage data may not include extensions, and floors may not include basements. No adjustments are made for the condition of the buildings. While we believe this information to be true, no guaranty is made of its accuracy.

Downtown		Address*	Date Sold	Price	SqFt**	Price PSF	Building Dimensions	Lot Dimensions	Floors**	Units**
South of 14th Street	East Village	123 East 10th Street	6/28/2019	\$7,350,000	4,200	\$1,750	14 x 60	14 x 95	4	1
		113 East 2nd Street	2/5/2019	\$7,400,000	6,993	\$1,058	25 x 80	25 x 106	5	2
		321 East 6th Street	5/23/2019	\$4,600,000	5,869	\$784	20 x 60	20 x 81	4	1
		64 East 7th Street	5/14/2019	\$15,750,000	5,299	\$2,972	25 x 50	25 x 91	4	1
		263 East 7th Street	4/30/2019	\$6,300,000	3,600	\$1,750	25 x 52	25 x 98	4	3
	Greenwich Village	37 West 11th Street	6/27/2019	\$11,800,000	3,696	\$3,193	22 x 42	22 x 103	4	3
		11 West 12th Street	6/14/2019	\$19,900,000	9,652	\$2,062	25 x 65	25 x 103	6	1
		45 West 12th Street	2/1/2019	\$6,600,000	1,656	\$3,986	20 x 41	20 x 45	4	1
		60 West 9th Street	6/27/2019	\$9,800,000	5,065	\$1,935	25 x 44	25 x 94	5	1
	Seaport	138 Beekman Street	3/7/2019	\$3,075,000	1,900	\$1,618	18 x 26	18 x 26	4	1
	ЅоНо	574 Broome Street	1/8/2019	\$4,072,000	5,355	\$760	23 x 68	23 x 84	4	3
		191 Spring Street	1/30/2019	\$8,700,000	5,719	\$1,521	17 x 100	17 x 100	6	3
		30 Sullivan Street	4/5/2019	\$12,296,500	4,607	\$2,669	25 x 45	25 x 100	3	1
	Tribeca	39 Harrison Street	6/26/2019	\$4,950,000	3,080	\$1,607	20 x 44	20 x 74	4	2
		41 Harrison Street	6/17/2019	\$4,050,000	3,080	\$1,315	20 x 44	20 x 74	4	2
		2 North Moore Street	6/25/2019	\$26,777,133	11,300	\$2,370	62 x 59	65 x 66	6	1
	West Village	22 Bank Street	6/3/2019	\$17,425,000	3,200	\$5,445	19 x 42	19 x 93	3	2
		128 Bank Street	3/20/2019	\$7,050,000	1,836	\$3,840	18 x 38	18 x 95	4	2
		66 Charles Street	4/8/2019	\$9,750,000	2,880	\$3,385	19 x 40	19 x 49	5	1
		22 Christopher Street	1/21/2019	\$5,500,000	3,000	\$1,833	19 x 70	19 x 70	3	2
		15 Commerce Street	6/26/2019	\$6,000,000	2,394	\$2,506	21 x 25	21 x 40	4	1
		23 Cornelia Street	2/5/2019	\$11,500,000	5,500	\$2,091	21 x 95	21 x 97	3	1
Halstead.com WEB# 19124728		37 Eighth Avenue	1/29/2019	\$4,900,000	5,803	\$844	55 x 29	55 x 38	3	2
Haistead.com WEB# 19124/28		613 Hudson Street	1/17/2019	\$5,100,000	2,340	\$2,179	20 x 26	20 x 30	3	1
		53 Jane Street	3/21/2019	\$6,700,000	3,228	\$2,076	19 x 50	19 x 66	3	2
		71 Jane Street	4/19/2019	\$8,000,000	3,360	\$2,381	21 x 40	21 x 87	3	2
		16 Leroy Street	6/24/2019	\$5,600,000	2,216	\$2,527	20 x 42	20 x 80	4	3
		16 Morton Street	3/25/2019	\$14,150,000	5,662	\$2,499	25 x 90	25 x 90	3	2
		68 Morton Street	1/31/2019	\$7,775,000	3,455	\$2,250	25 x 28	25 x 28	3	2
		146 Waverly Place	6/28/2019	\$17,400,000	8,016	\$2,171	22 x 58	22 x 98	4	1
		243 Waverly Place	6/19/2019	\$8,000,000	3,207	\$2,495	17 x 46	17 x 66	4	1
		109 West 11th Street	5/22/2019	\$11,200,000	4,060	\$2,759	20 x 53	20 x 83	3	1



208 West 11th Street

250 West 11th Street

252 West 12th Street

This report only includes closed sales where deeds have been recorded at the Office of the City Register. \* Includes only 1-3 family dwellings, or buildings purchased for conversion to a 1-3 family dwelling. \*\* Estimated. All measurements including the number of floors and units are taken from tax roll data or broker reported. Square footage data may not include extensions, and floors may not include basements. No adjustments are made for the condition of the buildings. While we believe this information to be true, no guaranty is made of its accuracy.

4/4/2019

1/4/2019

6/27/2019

\$8,900,000

\$4,700,000

\$19,000,000

3,700

2,850

4,875

\$2,405

\$1,649

\$3,897

20 x 38

17 x 40

21 x 44

20 x 54

17 x 49

21 x 85

1 2

1

4

4

4

Upper Manhattan		Address*	Date Sold	Price	SqFt**	Price PSF	Building Dimensions	Lot Dimensions	Floors**	Units**
Generally North of 96th Street	Central Harlem	80 West 120th Street	1/18/2019	\$2,900,000	4,740	\$612	20 x 52	20 x 100	4	1
on the East Side, and		209 West 121st Street	1/15/2019	\$2,400,000	2,688	\$893	16 x 56	16 x 101	4	3
110th Street on the West Side		244 West 121st Street	5/9/2019	\$2,640,000	3,060	\$863	17 x 60	17 x 101	4	3
		116 West 130th Street	4/19/2019	\$2,300,000	3,476	\$662	16 x 50	17 x 100	4	3
		213 West 131st Street	2/22/2019	\$2,380,000	3,460	\$688	17 x 52	17 x 100	4	2
		123 West 132nd Street	1/4/2019	\$2,230,000	3,400	\$656	17 x 50	17 x 100	4	1
		259 West 132nd Street	4/26/2019	\$2,200,000	3,200	\$688	16 x 50	16 x 100	4	3
		202 West 137th Street	1/25/2019	\$1,790,000	4,128	\$434	18 x 52	18 x 100	3	2
		218 West 139th Street	6/27/2019	\$3,400,000	3,852	\$883	20 x 60	32 x 100	4	2
		319 West 139th Street	1/31/2019	\$1,800,000	3,400	\$529	17 x 50	17 x 100	3	2
	East Harlem	217 East 111th Street	3/29/2019	\$1,900,000	3,036	\$626	22 x 46	23 x 101	3	3
		415 East 116th Street	6/12/2019	\$2,150,000	4,400	\$489	22 x 50	22 x 101	3	3
		511 East 118th Street	2/1/2019	\$2,137,500	3,072	\$696	17 x 48	17 x 101	3	3
		412 East 120th Street	3/27/2019	\$1,825,000	4,180	\$437	19 x 55	19 x 100	4	2
		1937 Madison Avenue	1/30/2019	\$3,300,000	6,238	\$529	22 x 48	22 x 85	4	3
	Hamilton Heights	3686 Broadway	5/10/2019	\$2,000,000	3,328	\$601	16 x 52	16 x 78	4	2
		43 Hamilton Terrace	2/25/2019	\$3,100,000	5,220	\$594	19 x 50	19 x 98	5	2
		455 West 141st Street	4/29/2019	\$2,600,000	4,593	\$566	18 x 70	18 x 100	4	3
		533 West 141st Street	3/26/2019	\$2,300,000	3,600	\$639	12 x 68	12 x 100	4	1
		463 West 143rd Street	1/15/2019	\$3,188,250	5,130	\$621	19 x 54	19 x 100	4	2
		475 West 146th Street	4/1/2019	\$2,425,000	5,500	\$441	17 x 60	22 x 100	4	2
		423 West 147th Street	5/1/2019	\$531,527	4,572	\$116	18 x 56	18 x 100	3	3
		634 West 147th Street	3/21/2019	\$2,400,000	2,970	\$808	18 x 55	24 x 100	3	3
		620 West 148th Street	5/16/2019	\$2,725,000	3,896	\$699	15 x 65	15 x 99	4	2
Halstead.com WEB# 19250457		524 West 150th Street	3/21/2019	\$1,200,134	3,300	\$364	15 x 55	15 x 100	3	1
	Hudson Heights	16 Chittenden Avenue	1/17/2019	\$2,000,000	3,300	\$606	17 x 54	25 x 139	3	2
		286 Wadsworth Avenue	6/13/2019	\$945,000	1,914	\$494	20 x 30	23 x 95	2	1
		605 West 187th Street	6/11/2019	\$775,000	3,096	\$250	20 x 44	20 x 95	3	2
	Marble Hill	40 Adrian Avenue	3/6/2019	\$739,000	2,000	\$370	19 x 32	19 x 50	2	1
		36 Van Corlear Place	4/12/2019	\$375,000	1,528	\$245	19 x 32	22 x 71	3	1
	Morningside Heights	345 West 121st Street	3/8/2019	\$3,450,000	3,712	\$929	16 x 58	16 x 101	4	2
	Washington Heights	630 West 158th Street	4/25/2019	\$2,300,000	3,416	\$673	19 x 45	19 x 100	4	2
		562 West 161st Street	1/25/2019	\$2,150,000	3,584	\$600	16 x 50	16 x 100	4	3
		427 West 162nd Street	6/20/2019	\$2,647,000	4,552	\$582	19 x 52	19 x 113	4	2
		565 West 170th Street	5/23/2019	\$1,825,000	1,736	\$1,051	21 x 33	25 x 100	3	1



This report only includes closed sales where deeds have been recorded at the Office of the City Register. Includes only 1-3 family dwellings, or buildings purchased for conversion to a 1-3 family dwelling. \*\* Estimated. All measurements including the number of floors and units are taken from tax roll data or broker reported. Square footage data may not include extensions, and floors may not include basements. No adjustments are made for the condition of the buildings. While we believe this information to be true, no guaranty is made of its accuracy.

# HALSTEAD

### OFFICES

MANHATTAN PARK AVENUE 499 Park Avenue New York, NY 10022 212.734.0010

EAST SIDE 770 Lexington Avenue New York, NY 10065 212.317.7800

WEST SIDE 408 Columbus Avenue New York, NY 10024 212.769.3000

VILLAGE 831 Broadway New York, NY 10003 212.381.6500

**SOHO** 451 West Broadway New York, NY 10012 212.381.4200

HARLEM 2169 Frederick Douglass Boulevard New York, NY 10026 212.381.2570

WASHINGTON HEIGHTS 819 West 187th Street New York, NY 10033 212.381.2452

BRONX RIVERDALE JOHNSON 3531 Johnson Avenue Riverdale, NY 10463 718.878.1700 BROOKLYN BROOKLYN HEIGHTS

122 Montague Street Brooklyn, NY 11201 718.613.2000

**PARK SLOPE** 160 7th Avenue Brooklyn, NY 11215 718.878.1960

COBBLE HILL 162 Court Street Brooklyn, NY 11201 718.613.2020

BEDFORD STUYVESANT 1191 Bedford Avenue, Brooklyn, NY 11216 718.878.1750

**SOUTH SLOPE** 1214 8th Avenue Brooklyn, NY 11215 718.878.1888

FORT GREENE 725 Fulton Street Brooklyn, NY 1127 718.613.2800

**BAY RIDGE** 8324 4th Avenue Brooklyn, NY 11209 718.878.1880

QUEENS LONG ISLAND CITY 47-12 Vernon Boulevard Queens, NY 1110 718.878.1800

FOREST HILLS 108-23 Ascan Avenue Forest Hills, NY 11375 718-520-0303 HUDSON VALLEY HUDSON 526 Warren Street

Hudson, NY 12534 518.828.0181

CONNECTICUT DARIEN 671 Boston Post Road Darien, CT 06820 203.655.1418

NEW CANAAN - ELM STREET 183 Elm Street New Canaan, CT 06840 203.966.7800

NEW CANAAN - SOUTH AVENUE 6 South Avenue New Canaan, CT 06840 203,966.7772

ROWAYTON 140 Rowayton Avenue Rowayton, CT 06853 203.655.1418

**GREENWICH** 125 Mason Street Greenwich, CT 06830 203.869.8100

STAMFORD 1099 High Ridge Road Stamford, CT 06905 203.329.8801

WESTPORT 379 Post Road East Westport, CT 06880 203.221.0666

WILTON 21 River Road Wilton, CT 06897 203.762.8118

#### NEW JERSEY HOBOKEN

200 Washington Street Hoboken, NJ 07030 201.478.6700

MONTCLAIR 635 Valley Road, Montclair, NJ 07030 973.744.6033

### HAMPTONS

EAST HAMPTON 2 Newtown Lane East Hampton, NY 11937 631.324.6100

SOUTHAMPTON 31 Main Street Southampton, NY 11968 631.283.2883

CORPORATE COMMERCIAL SALES 770 Lexington Avenue New York, NY 10065 212,381,3208

DEVELOPMENT MARKETING 445 Park Avenue New York, NY 10022 212.521.5703

GLOBAL SERVICES 770 Lexington Avenue New York, NY 10065 212. 381.6521

MANAGEMENT COMPANY 770 Lexington Avenue, 7th floor New York, NY, 10065 212.508.7272 Prepared by Gregory Heym, Chief Economist, and Alan Tsang, Senior Analyst, Halstead Manhattan.

©2019 by Halstead Manhattan, LLC. All Rights Reserved. This information may not be copied, commercially used or distributed without Halstead's prior consent. While information is believed true, no guaranty is made of accuracy.