HALSTEAD REAL ESTATE



First Quarter 2018 Market Report I Hoboken/Downtown Jersey City



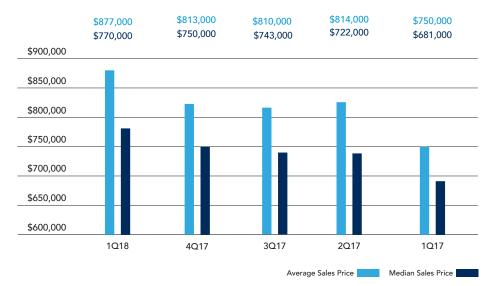
Hoboken

ALL APARTMENTS

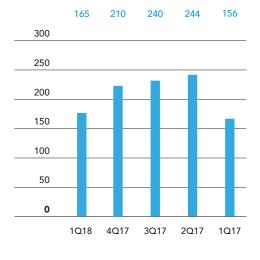
The average sale price of Hoboken apartments reached \$877,000, an increase of 17% over prior year. The median sale price also rose ending at \$770,000 or 13% higher than prior year.

There were 6% more closed sales with 165 closings versus 156 during the same period last year. Apartments spent an average of 36 days on market with sellers gaining an average of 99% of asking price.

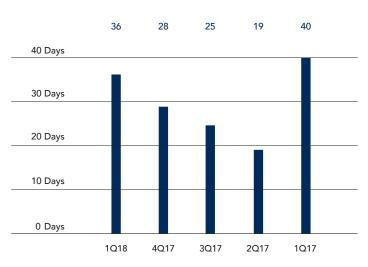
AVERAGE AND MEDIAN SALES PRICE

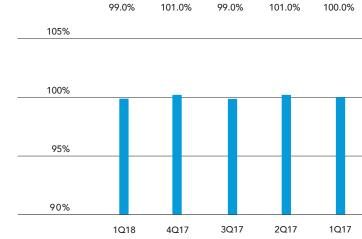


NUMBER OF SALES



TIME ON THE MARKET







Hoboken

TOWNHOUSES (1-4 UNITS)

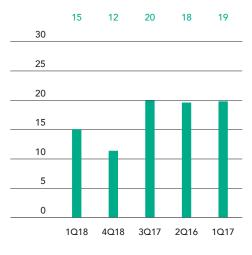
The average sale price of Hoboken townhouses was \$1,844,000, a significant increase of 25% over the same period the prior year. The median sale price also increased a 25% compared to the 1st quarter of 2017 ending at \$1,725,000.

There were only 15 closed sales this period with an average of 64 days on market and sellers receiving approximately 98% of asking price.

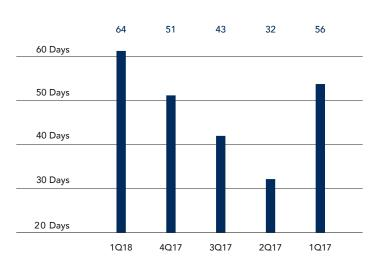
AVERAGE AND MEDIAN SALES PRICE



NUMBER OF SALES



TIME ON THE MARKET







Downtown Jersey City

ALL APARTMENTS

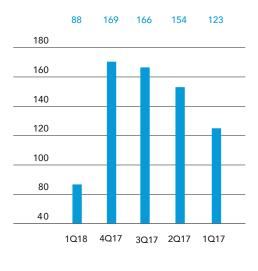
The average sale price of Apartments in Downtown Jersey City was \$799,000 during the first quarter of 2018 showing no change from the same period last year. The median price decreased 3% to \$716,000.

The number of closed sales was lower than prior year, with 88 closed transactions versus 123 sales last year. Sellers received 99% of their asking price with an average of 35 days on market.

AVERAGE AND MEDIAN SALES PRICE



NUMBER OF SALES



TIME ON THE MARKET







Downtown Jersey City

TOWNHOUSES (1-4 UNITS)

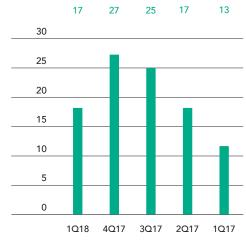
The average sale price of Downtown Jersey City townhouses was \$1.392,000 this quarter, a 7% decline from the same period last year. The decline was caused by a higher overall percentage of homes sold under \$1mil than last year. The median sale price ended at \$1,351,000, which was an 11% drop from 4Q 2016.

There were 27 closed sales this period with an average of 37 days on market and sellers receiving 96% of asking price.

AVERAGE AND MEDIAN SALES PRICE

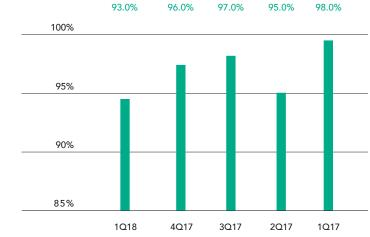


NUMBER OF SALES



TIME ON THE MARKET

48 37 39 52 51 60 Days 50 Days 40 Days 30 Days 20 Days 1Q18 4Q17 1Q17 3Q17 2Q17





HALSTEAD

OFFICES

MANHATTAN PARK AVENUE

499 Park Avenue New York, NY 10022 212.734.0010

EAST SIDE

770 Lexington Avenue New York, NY 10065 212.317.7800

WEST SIDE

408 Columbus Avenue New York, NY 10024 212 769 3000

VILLAGE

831 Broadway New York, NY 10003 212.381.6500

SOHO

451 West Broadway New York, NY 10012 212.381.4200

HARLEM

2169 Frederick Douglass Boulevard New York, NY 10026 212.381.2570

WASHINGTON HEIGHTS

819 West 187th Street New York, NY 10033 212.381.2452

BRONX RIVERDALE JOHNSON

3531 Johnson Avenue Riverdale, NY 10463 718.878.1700

RIVERDALE MOSHOLU

5626 Mosholu Avenue Riverdale, NY 10471 718.549.4116

BROOKLYN BROOKLYN HEIGHTS

122 Montague Street Brooklyn, NY 11201 718.613.2000

NORTH SLOPE

76 Seventh Avenue Brooklyn, NY 11217 718.399.2222

PARK SLOPE

160 7th Avenue Brooklyn, NY 11215 718.878.1960

COBBLE HILL

162 Court Street Brooklyn, NY 11201 718.613.2020

BEDFORD STUYVESANT

316 Stuyvesant Avenue Brooklyn, NY 11233 718.613.2800

BEDFORD STUYVESANT

1191 Bedford Avenue Brooklyn, NY 11216 N/A

SOUTH SLOPE

1214 8th Avenue Brooklyn, NY 11215 718.878.1888

FORT GREENE

725 Fulton Street Brooklyn, NY 1127 718.613.2800

HUDSON VALLEY HUDSON

526 Warren Street Hudson, NY 12534 518.828.0181

CONNECTICUT DARIEN

671 Boston Post Road Darien, CT 06820 203.655.1418

NEW CANAAN - ELM STREET

183 Elm Street New Canaan, CT 06840 203.966.7800

NEW CANAAN - SOUTH AVENUE

6 South Avenue New Canaan, CT 06840 203.966.7772

ROWAYTON

140 Rowayton Avenue Rowayton, CT 06853 203.655.1418

GREENWICH

125 Mason Street Greenwich, CT 06830 203.869.8100

STAMFORD

1099 High Ridge Road Stamford, CT 06905 203.329.8801

WESTPORT

379 Post Road East Westport, CT 06880 203.221.0666

WILTON

21 River Road Wilton, CT 06897 203.762.8118

QUEENS LONG ISLAND CITY

47-12 Vernon Boulevard Queens, NY 1110 718.878.1800

NEW JERSEY

200 Washington Street Hoboken, NJ 07030 201,478,6700

MONTCLAIR

635 Valley Road, Montclair, NJ 07030 973,744,6033

HAMPTONS EAST HAMPTON

2 Newtown Lane East Hampton, NY 11937 631.324.6100

SOUTHAMPTON

31 Main Street Southampton, NY 11968 631.283.2883

CORPORATE COMMERCIAL SALES

770 Lexington Avenue New York, NY 10065 212.381.3208

DEVELOPMENT MARKETING

445 Park Avenue New York, NY 10022 212.521.5703

GLOBAL SERVICES

770 Lexington Avenue New York, NY 10065 212. 381.6521

MANAGEMENT COMPANY

770 Lexington Avenue, 7th floor New York, NY, 10065 212.508.7272

Halstead Property, LLC.

Data is sourced from the Hudson County MLS.

©2018 by Halstead Property New Jersey, LLC. All Rights Reserved. This information may not be copied, commercially used or distributed without Halstead Property's prior consent. While information is believed true, no guaranty is made of accuracy.



